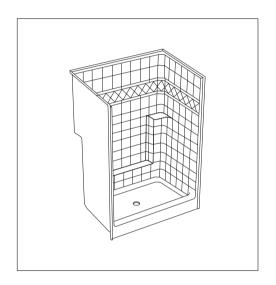


ELLA'S BUBBLES SERIES

New Construction One-Piece Showers



Specification Manual

48"x 37"x 80"

Low Threshold Shower Stall & Kit Basic Package


For more product information visit <u>ellasbubbles.com</u> or call Ella's Bubbles toll free at 1-800-480-6850



 $48" \times 37" \times 80"$ New Construction One-Piece Shower Basic Package



HANDED BY DRAIN



White color option shown



Shipping Container



Armorcore Reinforced Walls

Representing Model Numbers

E-4836CWH

Technical Information

Material: Fiberglass Reinforced with AcrylX Overall Dimensions: 48 in. x 37 in. x 80 in.

Net Weight: 145 lbs. Drain Location: Center Threshold Height: 4 in.

Shipping Dimensions: 53 in. x 42 in. x 84 in.

Shipping Weight: 265 lbs.

Shower Stall and Package Options

Available Colors

* Color tiles intended for reference only.

White - WHT

Available Packages

- Basic
- Liberty

Warranty

- Ella's Bubbles Shower Stall: Lifetime Limited Residential Warranty and 30 Year Commercial Warranty
- * For more information please visit ellasbubbles.com

Codes

This unit shall meet UPC, CSA B45.5, IAPMOZ124–11, Home Innovation Research Lab, and shall meet the requirements of the Southern Building Code.











 $48" \times 37" \times 80"$ New Construction One-Piece Shower Basic Package



PACKAGE ACCESSORIES



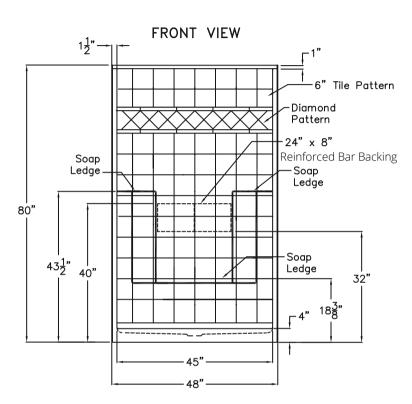
Chrome Strainer Brass Drain with Friction Seal – 2 in.

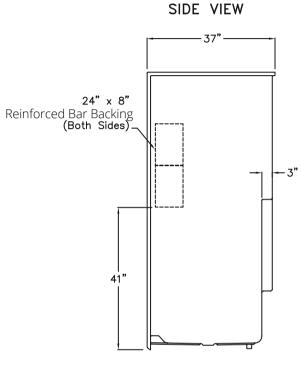
 $48" \times 37" \times 80"$ New Construction One-Piece Shower Basic Package



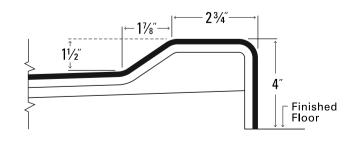
SPECIFICATION DRAWINGS

Due to the nature of the materials, dimensions may vary $\pm \frac{1}{2}$ in.

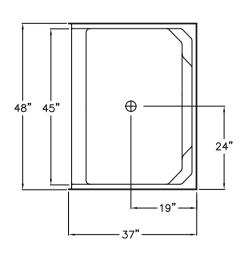




4" LOW THRESHOLD



TOP VIEW

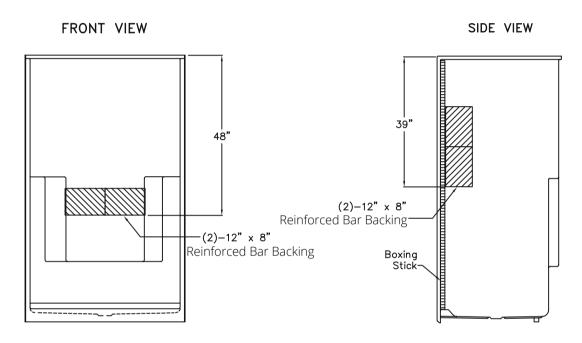


 $48" \times 37" \times 80"$ New Construction One-Piece Shower Basic Package

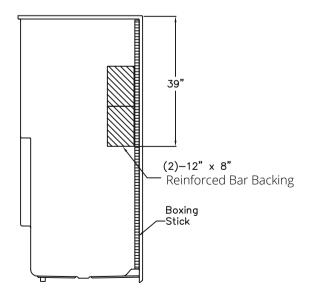


BOARD PLACEMENT DRAWING

Due to the nature of the materials, dimensions may vary $\pm \frac{1}{2}$ in.



SIDE VIEW



 $48" \times 37" \times 80"$ New Construction One-Piece Shower Basic Package



PRODUCT FEATURES

Luxurious & Safe Design

- Architectural subway design tile pattern with diamond accent pattern for a traditionally modern aesthetic
- Integrated Grip Sure™ floor texture for safe mobility
- Molded soap, shampoo & foot ledges for added convenience

Strength & Durability

- Premium marine-AcrylX and fiberglass polyester resin for a beautiful, long-lasting shower surface
- Reinforced Armorcore panels on all walls for installing future grab bars (future bars by others)
- Twice the weight and the raw materials used in the production of our showers than listed by any of our competitors

Shower Door Friendly

- Ella's Series showers are fabricated to allow the options of using a curtain or shower door
- At the base, square corners above the low threshold support framed or frameless shower door installation

Availability

- Ella's Series showers are manufactured, inspected & shipped directly from the factory
- · No order is too big or too small

Contractor Friendly

- Ella's Series One-Piece showers are preassembled at the factory
- Compact and durable packaging for easy handling on the jobsite
- Shipped in heavy duty crating to protect the product in transit









