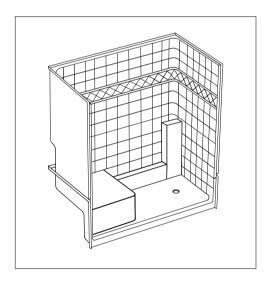


# **ELLA'S BUBBLES SERIES**

New Construction One-Piece Showers



# **Specification Manual**

60"x 33"x 77"

Low Threshold Shower Stall & Kit Basic Package

For more product information visit <u>ellasbubbles.com</u> or call Ella's Bubbles toll free at 1-800-480-6850



USA/Canada: 1-800-480-6850

July 13th, 2022

 $60" \times 33" \times 77"$  New Construction One-Piece Shower Basic Package



#### **HANDED BY DRAIN**



White color option shown



**Shipping Container** 



Armorcore Reinforced Walls

## **Representing Model Numbers**

• ESM6033SHCWHT • ESM6033SHCBON • ESM6033SHCBIS

#### **Technical Information**

Material: Fiberglass Reinforced with AcrylX Overall Dimensions: 60 in.  $\times$  33 in.  $\times$  77 in.

Net Weight: 145 lbs. Drain Location: Center Threshold Height: 4 in.

Shipping Dimensions: 67 in. x 43 in. x 84 in.

Shipping Weight: 285 lbs.

# **Shower Stall and Package Options**

#### **Available Colors**

\* Color tiles intended for reference only.

White - WHT

## **Available Packages**

- Basic
- Liberty

#### Warranty

- Ella's Bubbles Shower Stall: Lifetime Limited Residential Warranty and 30 Year Commercial Warranty
- \* For more information please visit ellasbubbles.com

#### Codes

This unit shall meet UPC, CSA B45.5, IAPMOZ124–11, Home Innovation Research Lab, and shall meet the requirements of the Southern Building Code.











60" x 33" x 77" New Construction One-Piece Shower Basic Package



## **PACKAGE ACCESSORIES**



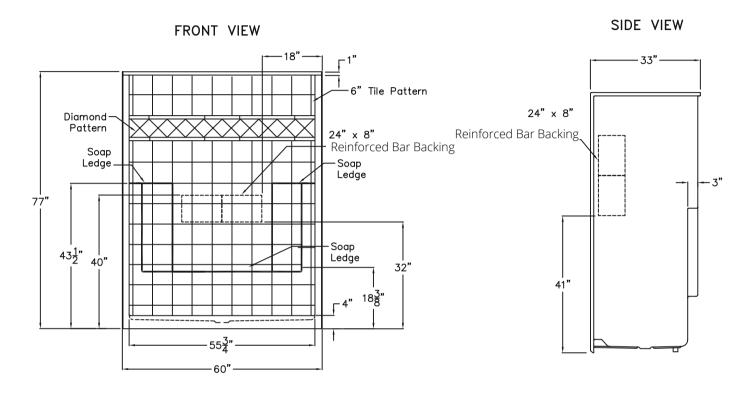
Chrome Strainer Brass Drain with Friction Seal – 2 in.

60" x 33" x 77" New Construction One-Piece Shower Basic Package

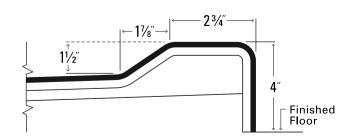


## **SPECIFICATION DRAWINGS**

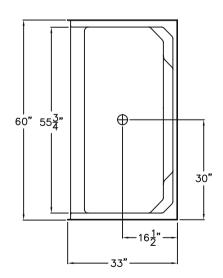
Due to the nature of the materials, dimensions may vary  $\pm \frac{1}{2}$  in.



#### 4" LOW THRESHOLD



TOP VIEW

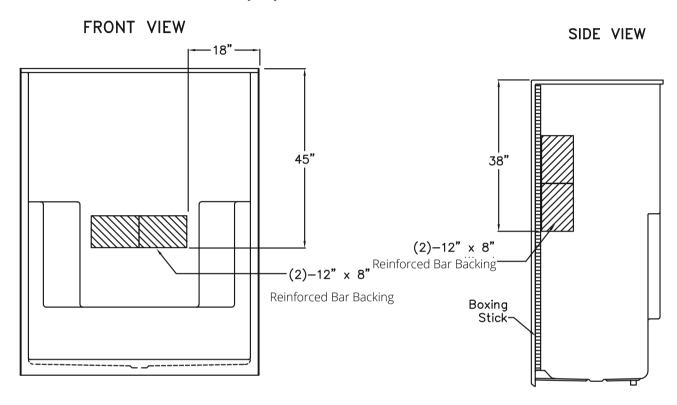


 $60" \times 33" \times 77"$  New Construction One-Piece Shower Basic Package

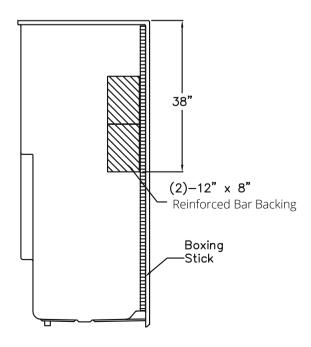


#### **BOARD PLACEMENT DRAWING**

Due to the nature of the materials, dimensions may vary  $\pm \frac{1}{2}$  in.



## SIDE VIEW



 $60" \times 33" \times 77"$  New Construction One-Piece Shower Basic Package



#### **PRODUCT FEATURES**

# **Luxurious & Safe Design**

- Architectural subway design tile pattern with diamond accent pattern for a traditionally modern aesthetic
- Integrated Grip Sure™ floor texture for safe mobility
- Molded soap, shampoo & foot ledges for added convenience

#### **Strength & Durability**

- Premium marine-AcrylX and fiberglass polyester resin for a beautiful, long-lasting shower surface
- Reinforced Armorcore panels on all walls for installing future grab bars (future bars by others)
- Twice the weight and the raw materials used in the production of our showers than listed by any of our competitors

#### **Shower Door Friendly**

- Ella's Series showers are fabricated to allow the options of using a curtain or shower door
- At the base, square corners above the low threshold support framed or frameless shower door installation

#### **Availability**

- Ella's Series showers are manufactured, inspected & shipped directly from the factory
- · No order is too big or too small

## **Contractor Friendly**

- Ella's Series One-Piece showers are preassembled at the factory
- Compact and durable packaging for easy handling on the jobsite
- Shipped in heavy duty crating to protect the product in transit









