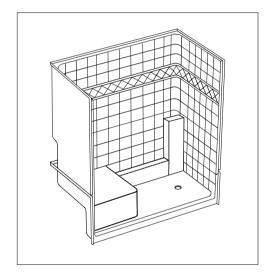


ELLA'S BUBBLES SERIES

New Construction One-Piece Showers



Specification Manual

60"x 33"x 77"

Low Threshold Shower Stall & Kit Basic Package

For more product information visit <u>ellasbubbles.com</u> or call Ella's Bubbles toll free at 1-800-480-6850



60" x 33" x 77" New Construction One-Piece Shower Basic Package



HANDED BY SEAT



Right-Hand Seat Shown



Shipping Container



Armorcore Reinforced Walls

Representing Model Numbers

- E-6032LWH
- E-6032RWH

Technical Information

Material: Fiberglass Reinforced with AcrylX Overall Dimensions: 60 in. x 33 in. x 77 in. Net Weight: 145 lbs. Drain Location: Left or Right Threshold Height: 4 in. Shipping Dimensions: 67 in. x 43 in. x 84 in. Shipping Weight: 285 lbs.

Shower Stall and Package Options

Available Colors

* Color tiles intended for reference only.



Available Packages

- Basic
- Liberty

Warranty

Ella's Bubbles Shower Stall: Lifetime Limited Residential

Warranty and 30 Year Commercial Warranty

* For more information please visit ellasbubbles.com

Codes

This unit shall meet UPC, CSA B45.5, IAPMOZ124–11, Home Innovation Research Lab, and shall meet the requirements of the Southern Building Code.





MANUFACTURED AND ASSEMBLED IN THE UNITED STATES OF AMERICA

60" x 33" x 77" New Construction One-Piece Shower Basic Package



PACKAGE ACCESSORIES

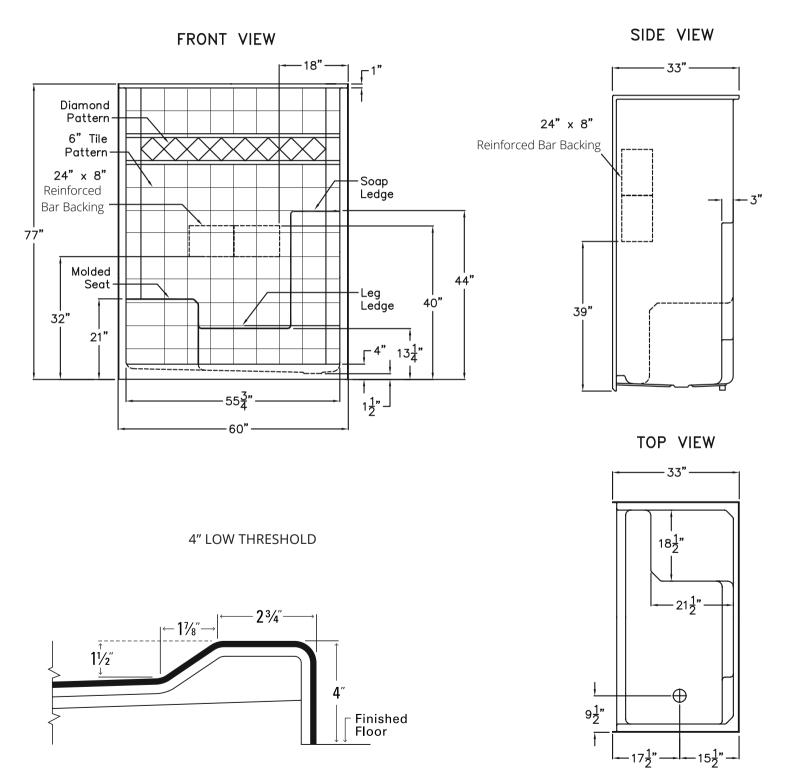


Chrome Strainer Brass Drain with Friction Seal – 2 in.

60" x 33" x 77" New Construction One-Piece Shower Basic Package

SPECIFICATION DRAWINGS

Due to the nature of the materials, dimensions may vary $\pm \frac{1}{2}$ in.



Ella's Bubbles, LLC reserves the right to make revisions without notice to product specifications. For the most current Specification Manual, go to <u>ellasbubbles.com.</u>

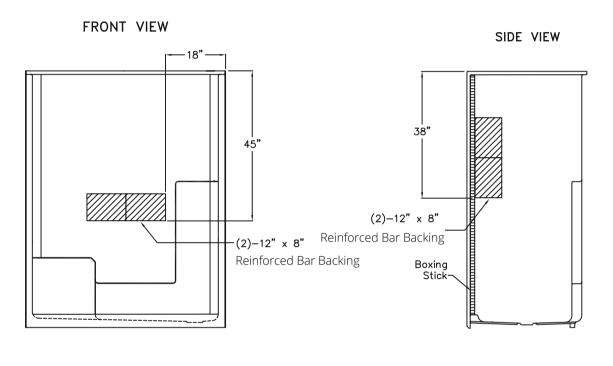


60" x 33" x 77" New Construction One-Piece Shower Basic Package

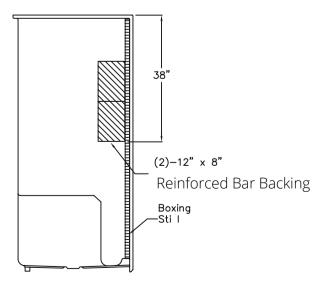


BOARD PLACEMENT DRAWING

Due to the nature of the materials, dimensions may vary $\pm \frac{1}{2}$ in.



SEAT SIDE VIEW



60" x 33" x 77" New Construction One-Piece Shower Basic Package

PRODUCT FEATURES

Luxurious & Safe Design

• Architectural subway design tile pattern with diamond accent pattern for a traditionally modern aesthetic

- Integrated Grip Sure[™] floor texture for safe mobility
- Molded soap, shampoo & foot ledges for added convenience

Strength & Durability

• Premium marine-AcrylX and fiberglass polyester resin for a beautiful, long-lasting shower surface

• Reinforced Armorcore panels on all walls for installing future grab bars (future bars by others)

• Twice the weight and the raw materials used in the production of our showers than listed by any of our competitors

Shower Door Friendly

• Ella's Series showers are fabricated to allow the options of using a curtain or shower door

• At the base, square corners above the low threshold support framed or frameless shower door installation

Availability

• Ella's Series showers are manufactured, inspected & shipped directly from the factory

No order is too big or too small

Contractor Friendly

- Ella's Series One-Piece showers are preassembled at the factory
- · Compact and durable packaging for easy handling on the jobsite
- Shipped in heavy duty crating to protect the product in transit











